

© Addie Williams

I love seeing photos of my resources in use! Take a photo and tag me on Instagram and I'll do my best to share it.

© AddieWilliams_TpT



Time Flies... End of Year Activities

1. Time Flies... When You're Having Fun

• Students write a poem about the passing of the school year using idioms about time as inspiration. Also includes writing paper for display.

2. My Year in a Nutshell

Quick one page survey style worksheet about the school year.

3. Movie Madness

- Students must fill in a blank filmstrip with 5 pictures to represent their year.
- Also includes a template with 3 pictures.
- Have students cut out their filmstrips and join them together on a bulletin board.
- Matching writing paper for students to write about their "movie".

4. Classroom Times Newspaper Activity

- Students create the front page of a newspaper and must "report" on a significant event from the school year
- Includes brainstorming worksheet & newspaper template

5. World's Greatest Class

 Students create a one-page flyer or poster to advertise their class / teacher to next year's students.

6. Goals – Past, Present, Future

• Students reflect on their goals from last year, look ahead to their summer and then set goals for next year.

7. Top 10 Template

- Fun and unique Top 10 Template that can be used in a variety of ways.
- Ask students to record their Top 10 moments, facts about your subject, things they learned this year, goals for next year, advice to next year's students, advice to their teachers, things that make the school awesome, things they need to improve for next year....

8. Getting Social

 Students must summarize their school year using three different social media platforms – Facebook, Instagram and Twitter.



9. Selfies & Snapshots

• Students reflect on their year in pictures using an Instagram format.

10. In The News

• Students reflect on the top 6 news stories of the year and reflect on the event that had the biggest impact on their lives.

11. My Year in Books

• Students share some of the books they've read during the year and books they would like to read in the future.

12. Life Lessons

Students share some of the life lessons they have picked up this year.

13. Letter of Advice

• Students write a letter to next year's students offering advice.

14. The Final Countdown

- Students are asked to make 5 lists the first is a list of 5, the second is a list of 4, the third is a list of 3....
- Includes a blank version for you to add your own questions

15. End of Year Thank You

- Students must send a thank you letter to someone who has helped them have a successful year.
- Includes brainstorming sheet and writing paper

16. Soundtrack of the Year

- Students create a list of songs that best represent their year. Students
 must also write about each song and explain why they chose each one.
- Includes a worksheet for students to list the songs and to create a cover for their playlist
- Includes grading rubric


17. "Tweet" Me

- · Students must "tweet" an important point about subjects they studied
- Includes two templates and a practice 140 character template makes a great bulletin board display!

18. End of Year Writing Prompts

3 different writing prompts on themed paper

Also includes a cover page for students to use if you would like to create a Memory Book. 32 pages total! Pick and choose the activities and pages that will work best for you and your students.



Time Flies... When You Are Having Fun!



Use the idioms written below about "time" as a poetry prompt. Use one or use them all as a title, inspiration, first line or last line of poem that captures the feeling and spirit of your school year. If you can think of more idioms that relate to time, feel free to use them.

TIME FLIES, WHEN YOU'RE HAVING FUN
TIME OF MY LIFE
A WHALE OF A TIME
LOST IN THE MISTS OF TIME

TIME TO HIT THE ROAD
TIME AFTER TIME
BIG TIME
TIME WORKS WONDERS

Don't forget that good poems have interesting titles, use words to show feelings, ideas and emotions and are a great way to show off your creativity. Use figurative language (simile, metaphor, hyperbole, personification, onomatopoeia or alliteration) if you can.

If you have time, illustrate your poem with a picture that represents the idiom(s) you chose.


Use the space below to brainstorm ideas for your poem.



	
1	
No.	
1 A MAN AND A STATE OF THE STAT	
Mark Y V	
SON WAS IN THE WAY OF THE PARTY	
MINERAL STATES OF THE STATES O	
WILLIAM WELL S	Written By:
	writeen by.
WALL WILL	
The state of the s	

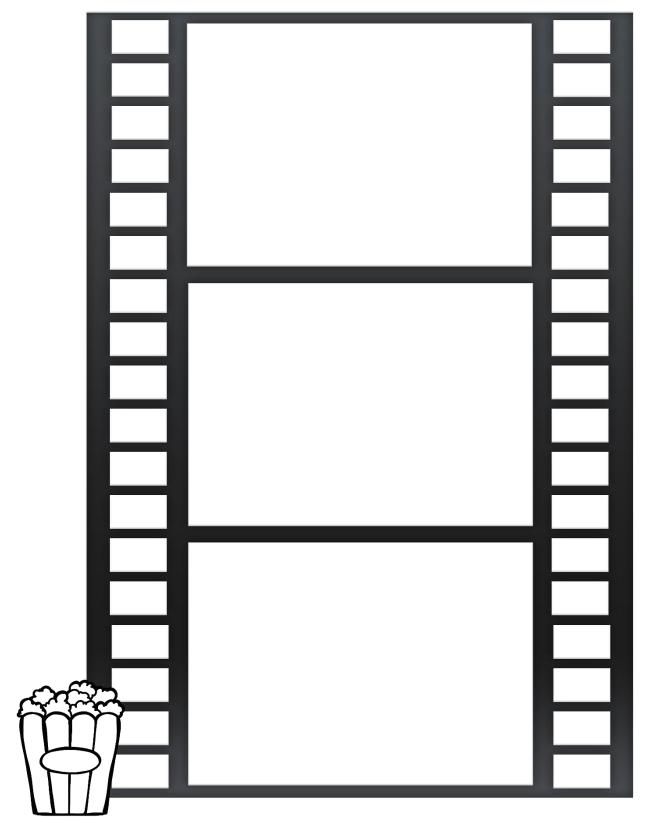
My Year in a Nutshell

My name:		
Grade:	School:	
My teacher(s):		
Favorite subject:		
	bject:	
Favorite memory of	this year:	
Best in-class activity	·	
	ent :	
Favorite lunch food		
Favorite after-schoo	ol activity:	
Favorite school holid	day:	
Favorite school supp	oly:	
Favorite thing to we	ear to school:	
Favorite saying:		
Movie of the year:_		
Song of the year:		
	ia:	
	nt:	



Memory Movie

If you had to pick your three favorite school days this year what would they be? There are three boxes in the film strip. Draw a picture in each box to represent your favorite days.



	portant to yo	ain what hap ou. What title	jive your mo	vie?	
CO ₂			 		
CXY.	•				
$\gamma\gamma$					

The Classroom Times

\$1.50 Vol. 4 May - June

Read All About It!

Write a newspaper article to summarize an important event from the school year. It could be the first day of school, a class party, a field trip, a snow storm, a really fun and interesting project....

Remember the best newspaper articles will only focus on one event, rather than try to summarize the entire year. Pick an event that stands out to you as very memorable.

Newspaper articles always answer the 5 W's – make sure you include all of the important details.

Who? What? Where? When? Why?

The Big Game

The biggest event of the year took place in May, when the Junior Girls Soccer team challenged the Junior Boys Soccer team to a game. The whole school came out to watch the big match.

The boys' team took an early lead when Patrick Chan scored the first goal.
However, the girls quickly came back with a goal of their own thanks to Keisha Knight.
The boys never regained the lead and lost when Juanita Hobbs scored the final goal.



Helpful Hints

- Newspapers are written from the third person point of view. They are written as if they are being narrated by someone who watched the story unfold. Avoid using "I, me, we or us" and instead use "He, she, they, or them".
- Can you find a unique spin or twist to put on the story? Can you report from a different perspective the principal, your teacher or your classmate?
- Don't forget to include a headline that will grab your readers' attention and encourage them to read the entire article.
- Newspapers will often include photographs or pictures (with captions) with their articles to help tell the story.
- Newspapers are always edited for grammar and spelling mistakes! Please ask a friend to peer edit your work.

The Classroom Times

_	Brainstorming Worksheet	J
What?		Who?
Where?		
When?	Why?	

The Classroom Times

\$1.50	Vol. 4	May - June

World's Greatest Class



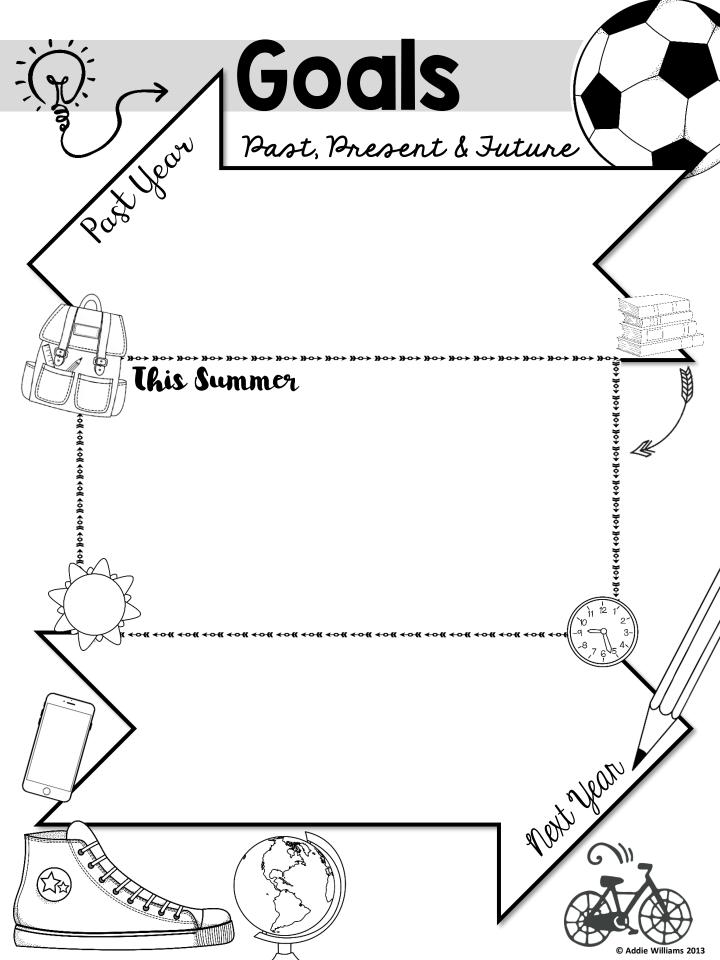
Create a one page flyer or poster to "advertise" or promote your class to the rest of the school. What makes your class the best class in the entire school?! Why should the incoming students be excited about being in this class next year?

Using your powers of persuasion and creative talents create a poster to highlight some of the great things about your class.

Here are some ideas to get you started.

- Who was your wonderful teacher this year?
- List at least three things that you liked about your teacher and class. Be specific.
- What is special about your classroom? Do you have a really great class library? Unique desk arrangement? Incredible view? Awesome school supplies?
- What kinds of activities did you do this year that you really enjoyed? Science labs? Creative writing? Art? Sports? Technology?
- Did you go on any field trips? Where did you go? Describe the fun things you did on the trip.
- Any other details you can think to add to "promote" your class to the incoming students.


Use color and pictures to help you emphasize important ideas and enhance your poster. Remember, this is an advertisement for your class so it's important to make your poster eye-catching. Powerful and persuasive words will also help to "sell" your class to others.



My Top 10 TO DO LIST © Addie Williams 2013


Getting Social

Write an update or draw a picture to summarize your school year for the following social media platforms. Be sure to add the appropriate hashtags!




Selfies & Snapshots

Draw 3 pictures to represent your school year. Include a least one selfie! Don't forget to add a description to each of your pictures. #endofyear



In the News

Draw or describe 6 events that made the news this year. What top 6 news stories best represent your year at school?



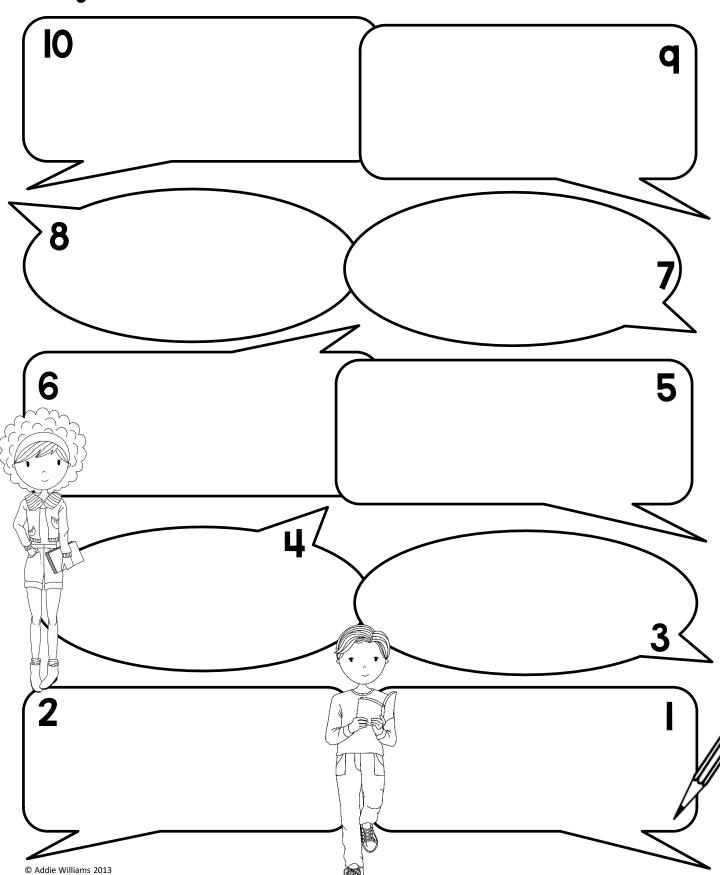
What event (global, national, or local) had the greatest impact on you? Explain why.



My Year in Books



Life Lessons What are 10 things you learned about life, yourself, or people this year?



Letter of advice

Write a letter of advice to next year's incoming students.

What do they need to know in order to be successful in your teacher's class?

What hints and tips can you give the new students?

Dear New Student,	
- 	
Sincerely,	



The Final Countdown

List	five fun things that happened this year.
_	
_	
_	
List	four interesting things you learned this year.
List	three things you are looking forward to next year.
1.	
Lis	t two challenges you overcame this year.
De	scribe one really amazing, wonderful, awesome day!
1.	



© Addie Williams 2013


The Final Countdown

List five
1
2
3
4
5
List four
1
2
3
4
List three
1
2
3
List two
List two
1
Z
D "
Describe one
1

Thanks A Million!

Who has helped you achieve success this year at school? With your sports? With a hobby? Helped you overcome a challenge? Been extra helpful?


Brainstorm at least 5 people (friends, family, teachers, coaches, school staff...



Send a thank you letter to one of the people you listed above.

Who would you like to formally thank this year?

Brainstorm all the ways this person helped you this year in the space below. Did they teach you a new skill or study strategy? Coach you to a successful sports year? Mentor you in a hobby like music or theatre? Provide a shoulder to cry on? Lift you up when you were down? What words can you use to describe them?



Soundtrack Of The Year



Create a soundtrack that best represents your school year.

- What mood or feelings best sum up this school year for you?
- Is there a common theme you can find to describe this year?

Create a playlist of 8-10 songs that best represents your year. Include the title of the song and the name of the song on your playlist.

For each song you chose please write a 3-4 sentences to explain why you picked the song.

- What was it about the song that appealed to you?
- What line or lines in the song really represent you and your life?
- What themes or ideas in the song reminded you of your year?

Create cover art for your playlist. Keep in mind the mood and feeling of your playlist and use symbols and colors that best represent you and your school year.



Have fun picking the songs that best represent you and your year!

For extra fun why, not make a real playlist! Listen to it while you are creating your cover art.


Soundtrack of the Year

Create cover art for the "Soundtrack of Your Year" in the box to the right. Keep in mind the mood or feeling of the songs you have chosen and try to make art work reflect those ideas and themes.



Song Title	Artist

Soundtrack of the Year



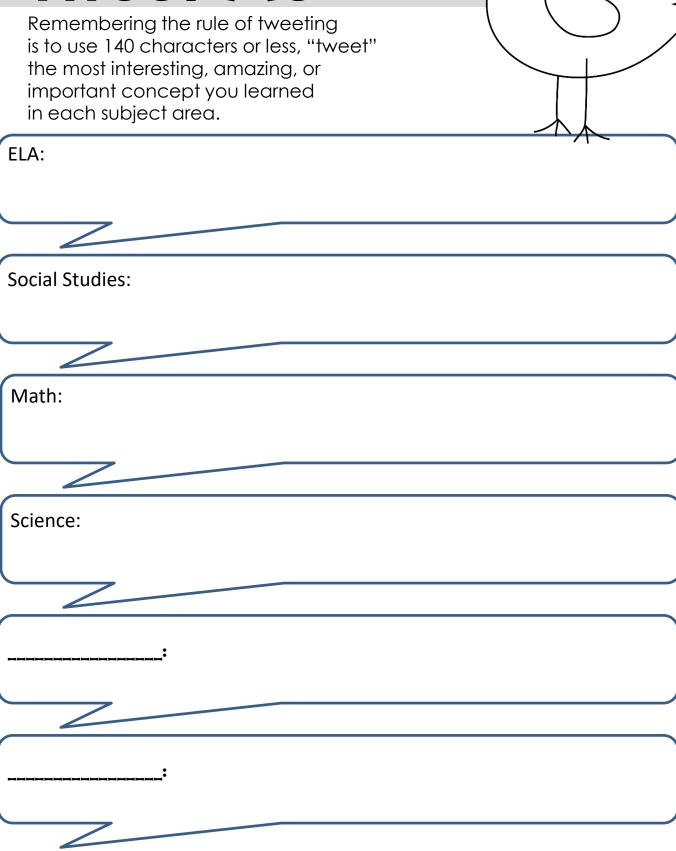
Soundtrack Rubric




	Needs Work	You Did It	Well Done	Excellent
Written Content	 inappropriate, trivial, or simplistic details about the theme/ message of songs provided few to no details about each song and how it relates to student's school year 	some relevant examples and details about the theme / message of songs provided basic details about each song and how it relates to student's school year	thoughtful & specific details about the theme / message of songs provided a good description of each song and how it relates to school year	 thoughtful, specific & effective details about the theme / message of songs thorough and complete description of each song and how it relates to school year
Spelling & Grammar	 poorly written with significant editing required spelling errors distract from reading 	 basic writing, some editing still required many errors with spelling 	 nicely written with only a few small edits needed small errors with spelling 	 well written and well edited minor errors with spelling

Teacher Comments

Tweet Me





Tweet Me Here is a practice page to help you compose your tweets. Try to use hashtags to enhance your work and remember to keep your tweet to 140 characters or less.

Moment of Motivation


© Addie Williams 2013


Vrite ote	about a time you faced a challenge this yed as a motivator for future challenges.	ar and how you overcame	it. Use the
_			
_		 	
_			
_			
_			
_			
_			
_			
_			
_			
_			
-			
_			


his Summer I Can't Wait Jo			
			\sim
			Y
		R_{\odot}	
		unsoreen	
ldie Williams 2013		Sans	

Thanks! Check out more resources!


































Thanks so much!











Terms of Use

Copying any part of this product and placing it on the internet in any form (even a personal / classroom website) is forbidden and is a violation of the Digital Millennium Copyright Act (DMCA). These items can be picked up in a search and downloaded for free.

This product is meant for single classroom / teacher use only—please do NOT distribute to others. Thanks for respecting the hard work of others.

~ Addie

Artist Credits





































